



1625 North Market Blvd., Suite S-200 Sacramento, CA 95834 (916) 574-7830, (916) 574-8625 Fax www.bbs.ca.gov

To: Workforce Development Committee

Date: July 29, 2024

From: Steve Sodergren Executive Officer

Subject: Results of the Licensure Pathway Survey

Background

At the April 2024 committee meeting staff presented a summary of the data collected from the Board's Licensure Pathway Survey. That survey was completed on April 19, 2024 and resulted in 3,170 complete responses, including free form comments that numbered from 600 to over a thousand per question. This survey was developed to seek input from Board registrants and licensees about barriers that they are facing, or may have faced, during their pathway to licensure.

Board staff reviewed the survey, including the free form comments submitted, to identify common trends in the responses. While the survey was primarily focused on the three major milestones of education, supervision, and examinations there were a number of concerns about the licensing process.

EDUCATION

Common themes pertaining to the barriers faced during education included:

- Balancing full-time work, school, and unpaid practicum positions.
- Difficulty finding practicum placements that aligned with personal schedules.
- A perceived lack of culturally competent, trauma-informed professors and inadequate preparation for practicum.
- Lack of training provided by schools about the licensure pathway and examinations.

SUPERVISION

Common themes pertaining to the barriers faced during supervision included:

• Difficulties in finding qualified or available supervisors and the cost of supervision.

- Inadequate supervision environments that do not adequately prepare individuals for the licensing process and examinations.
- Scheduling supervision hours at convenient times while balancing other job responsibilities and personal commitments.
- The challenge of balancing supervision hours with client hours for those working part-time.
- Concerns that supervisors are not fully knowledgeable about licensing laws pertaining to the supervisee licensure pathway.
- A perception that certain agency policies and various jobs may negatively affect the ability to receive quality supervision.
- The high number of required supervision hours and the specific types of hours (e.g., children or couples) and accumulating these hours without pay.

EXAMINATIONS

Common themes pertaining to the barriers faced during the examination process included:

- The length and perceived difficulty of licensure exams. Many individuals find the exams to be exceedingly challenging, which increases anxiety and stress levels.
- Balancing professional responsibilities with exam preparation, particularly for those working full-time.
- The costs of exams and associated fees, including study materials and application fees.
- The comprehensive nature of the exams requiring extensive preparation, often beyond what is covered in standard educational programs.

LICENSING PROCESS

While the focus on the survey was on education, supervision, and examinations respondents also ideitnfied barriers associated with the licensing process. The common themes included:

- Long waiting times to get hours certified and processed.
- Administrative hurdles such as the 90-day rule for live scans for post-graduation supervised hours.
- Difficulties in navigating the licensing requirements and keeping up with changes to the requirements that may require additional coursework.
- Difficulties in understanding and tracking requirements for specific types of hours, such as those involving children or couples.

• The 6-year rule, which invalidates previously accumulated hours if not completed within six years.

OFFERED SOLUTIONS

Within the comments submitted, resondents offered possible solutions to barriers faced during the licensure process.

- Supervisors should discuss the pathway to licensure and career preparation more frequently during supervision.
- Ensure supervisors have access to up-to-date resources and tools that can assist candidates in their preparation and professional development.
- Supervisors are encouraged to be more proactive in their roles, making it a point to assist candidates more thoroughly in their journey towards licensure.
- Implementing an online supervised hours portal to replace paper-based process and reduce administrative burdens.
- Providing clear and consistent guidelines and updates on licensure requirements from the Board
- Providing clearer guidelines and expectations for both supervisors and candidates from the Board.
- Offering dedicated support channels, such as hotlines or chat services, to assist candidates with their queries and issues promptly
- Introducing financial assistance programs, such as grants or scholarships, to help cover the costs of exam fees and supervision.
- Providing comprehensive resources and workshops to help candidates navigate the licensure process effectively.
- Working with professional associations and advocacy groups to propose legislative changes that reduce unnecessary regulatory burden.

CURRENT EFFORTS

Currently, Board staff are working on improvements to the licensure process to address the barriers that were presented in the survey. These effforts are mainly focused on the the licensure process and education requirements:

- Conducting a holistic review of additional coursework requirements to increase consistency, clarity, and relevance.
- Discussion of possible amendments that would allow for early admittance to clinical examniations.

- Discussion of possible amendments to the Board's additional exam time; English as a second language regulations.
- Board staff are working to implement procedural changes that will assist in a more efficient licensing process; online applications, website updates, udpates to education materials, and administrative processes to reduce wait times.

To address identified barriers in the education process and surpvervision processes it may be beneficial for the Board to increase collaboration with education institutions as well as provide better guidance to supervisors.

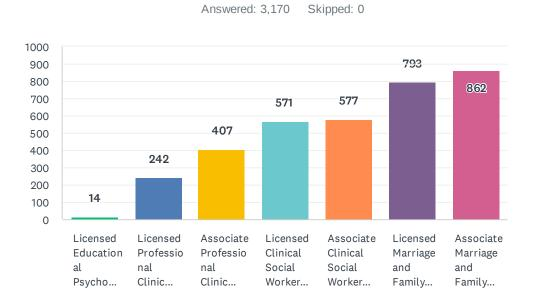
Recommendation

Conduct an open discussion regarding the barriers expressed in the survey and identify possible solutions to reduce those barriers.

Attachments

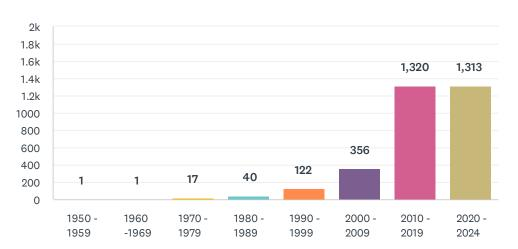
Attachment A: Pathway to Licensure Survey

Q1 Are you currently a registrant or licensee? (Select all that apply)



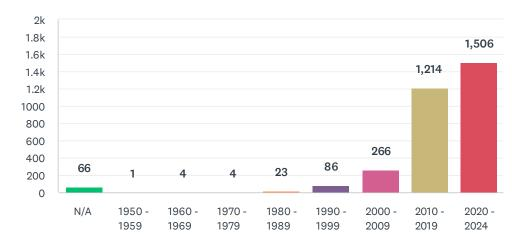
ANSWER CHOICES	RESPONSES	
Licensed Educational Psychologist (LEP)	0%	14
Licensed Professional Clinical Counselor (LPCC)	8%	242
Associate Professional Clinical Counselor (APCC)	13%	407
Licensed Clinical Social Worker (LCSW)	18%	571
Associate Clinical Social Worker (ASW)	18%	577
Licensed Marriage and Family Therapist (LMFT)	25%	793
Associate Marriage and Family Therapist (AMFT)	27%	862
Total Respondents: 3,170		

Q2 What year was your graduate degree conferred?



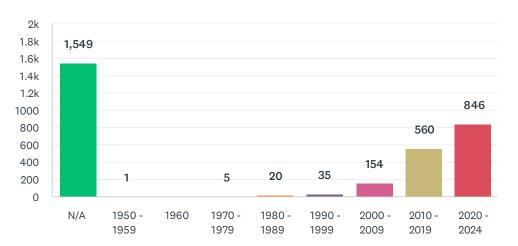
ANSWER CHOICES	RESPONSES	
1950 - 1959	0%	1
1960 -1969	0%	1
1970 - 1979	1%	17
1980 - 1989	1%	40
1990 - 1999	4%	122
2000 - 2009	11%	356
2010 - 2019	42%	1,320
2020 - 2024	41%	1,313
TOTAL		3,170

Q3 What year did you obtain your registration?



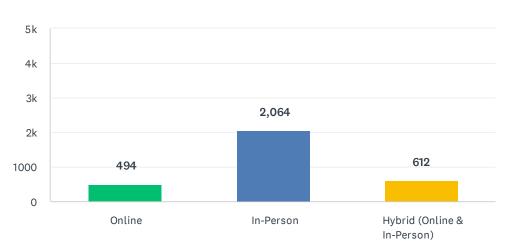
ANSWER CHOICES	RESPONSES
N/A	2% 6
1950 - 1959	0%
1960 - 1969	0%
1970 - 1979	0%
1980 - 1989	1% 2
1990 - 1999	3% 8
2000 - 2009	8% 26
2010 - 2019	38% 1,21
2020 - 2024	48% 1,50
TOTAL	3,17

Q4 What year did you obtain your full license?

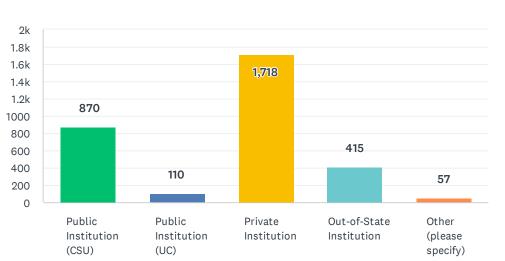


ANSWER CHOICES	RESPONSES	
N/A	49%	1,549
1950 - 1959	0%	1
1960	0%	0
1970 - 1979	0%	5
1980 - 1989	1%	20
1990 - 1999	1%	35
2000 - 2009	5%	154
2010 - 2019	18%	560
2020 - 2024	27%	846
TOTAL		3,170

Q5 Was your graduate program:



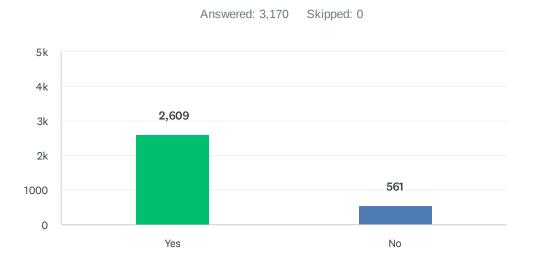
ANSWER CHOICES	RESPONSES	
Online	16%	494
In-Person	65%	2,064
Hybrid (Online & In-Person)	19%	612
TOTAL		3,170



Q6 Was your graduate program from a:

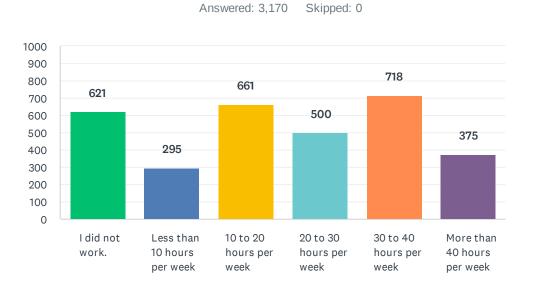
ANSWER CHOICES	RESPONSES
Public Institution (CSU)	27% 870
Public Institution (UC)	3% 110
Private Institution	54% 1,718
Out-of-State Institution	13% 415
Other (please specify)	2% 57
TOTAL	3,170

Q7 Did you attend school full time during your graduate program?



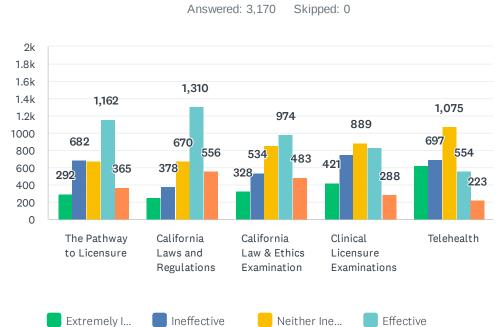
ANSWER CHOICES	RESPONSES	
Yes	82% 2,60	,09
No	18% 56	61
TOTAL	3,1	.70

Q8 While attending your graduate program, in addition to practicum hours, how many hours did you work?



ANSWER CHOICES RESPONSES 20% 621 I did not work. 9% 295 Less than 10 hours per week 21% 661 10 to 20 hours per week 16% 500 20 to 30 hours per week 23% 718 30 to 40 hours per week 12% 375 More than 40 hours per week TOTAL 3,170

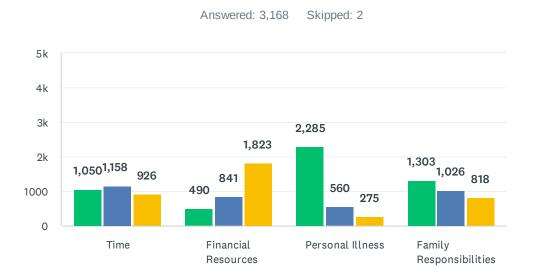
Q9 How effective was your school at educating you about:



Extremely ...

	EXTREMELY	INEFFECTIVE	NEITHER INEFFECTIVE OR EFFECTIVE	EFFECTIVE	EXTREMELY EFFECTIVE	TOTAL	WEIGHTED AVERAGE
The Pathway to	9%	22%	21%	37%	12%		
Licensure	292	682	669	1,162	365	3,170	3.20
California Laws	8%	12%	21%	41%	18%		
and Regulations	256	378	670	1,310	556	3,170	3.48
California Law &	10%	17%	27%	31%	15%		
Ethics Examination	328	534	851	974	483	3,170	3.24
Clinical	13%	23%	28%	26%	9%		
Licensure Examinations	421	744	889	828	288	3,170	2.94
Telehealth	20%	22%	34%	17%	7%		
	621	697	1,075	554	223	3,170	2.70

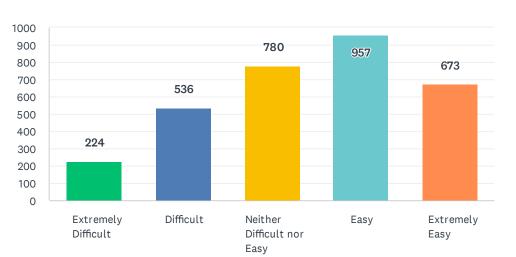
Q10 To what extent would you consider the following as having been a barrier to obtaining your graduate degree?



Not a Barrier 🛛 📕 A Minor Bar...

A Significan...

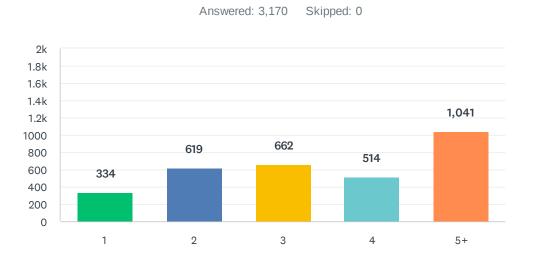
	NOT A BARRIER	A MINOR BARRIER	A SIGNIFICANT BARRIER	TOTAL	WEIGHTED AVERAGE
Time	34% 1,050	37% 1,158	30% 926	3,134	1.96
Financial Resources	16% 490	27% 841	58% 1,823	3,154	2.42
Personal Illness	73% 2,285	18% 560	9% 275	3,120	1.36
Family Responsibilities	41% 1,303	33% 1,026	26% 818	3,147	1.85



Q11 How difficult was it for you to find a supervisor?

ANSWER CHOICES	RESPONSES	
Extremely Difficult	7% 2	224
Difficult	17% 5	536
Neither Difficult nor Easy	25% 7	780
Easy	30% 9	957
Extremely Easy	21% 6	673
TOTAL	3,1	170

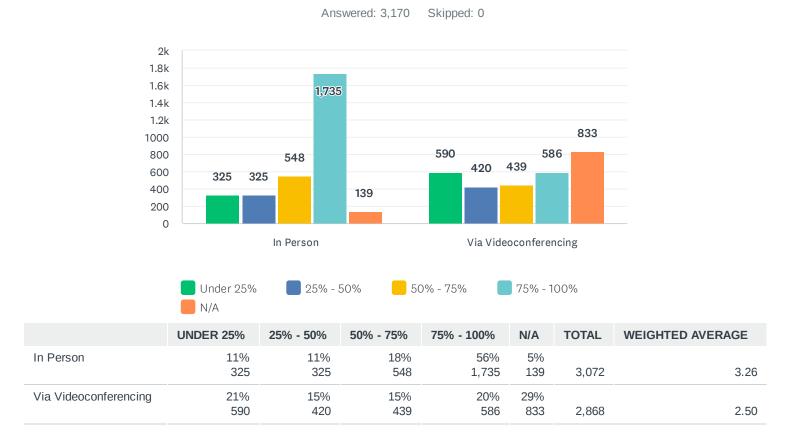
Q12 How many clinical supervisors do you/or have you had?



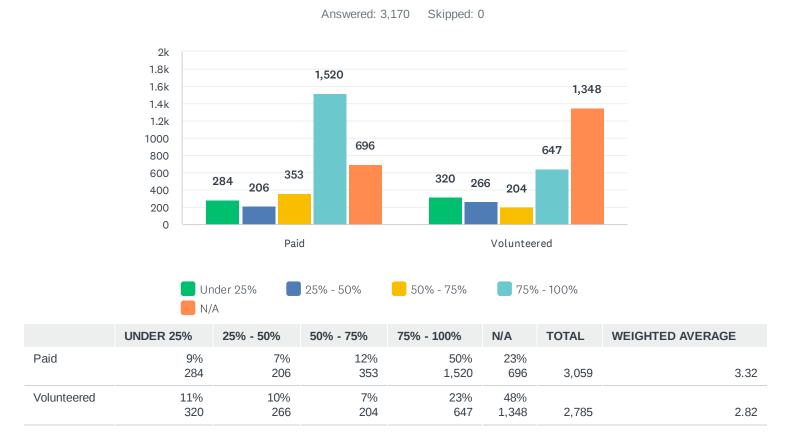
ANSWER CHOICES	RESPONSES
1	11% 334
2	20% 619
3	21% 662
4	16% 514
5+	33% 1,041
TOTAL	3,170

Q13 How much of your supervised experience did you gain in the following settings?



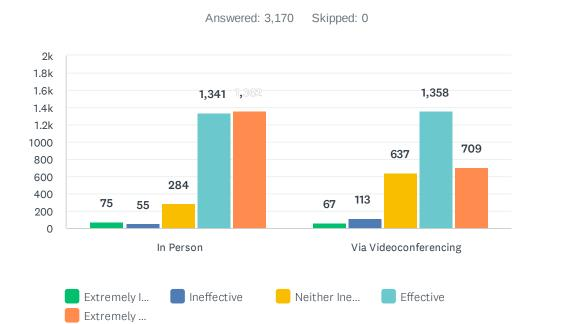


Q14 What percentage of your supervision was the following?



Q15 What percentage of your supervision was?

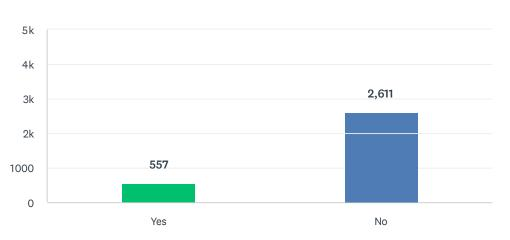
Q16 How effective would you consider the types of supervision?



	EXTREMELY INEFFECTIVE	INEFFECTIVE	NEITHER INEFFECTIVE OR EFFECTIVE	EFFECTIVE	EXTREMELY EFFECTIVE	TOTAL	WEIGHTED AVERAGE
In Person	2% 75	2% 55	9% 284	43% 1,341	44% 1,362	3,117	4.24
Via Videoconferencing	2% 67	4% 113	22% 637	47% 1,358	25% 709	2,884	3.88

16/30

Q17 Did you pay for supervision?



ANSWER CHOICES	RESPONSES	
Yes	18%	557
No	82%	2,611
TOTAL		3,168

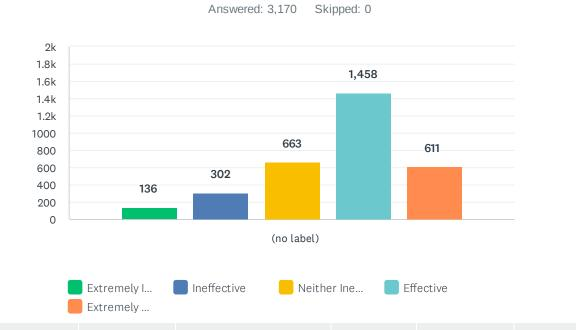
Q18 How much did supervision cost you per month?

Answered: 559 Skipped: 2,611



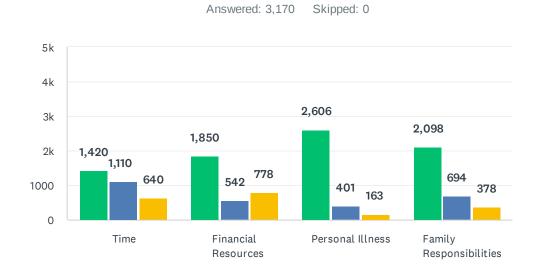
ANSWER CHOICES	RESPONSES	
Under \$50	2% 1	.1
\$50 - \$100	12% 6	8
\$100 - \$150	13% 7	'3
\$150 - \$200	15% 8	6
\$200 - \$250	11% 6	,0
\$250 - \$300	11% 6	64
More than \$300	35% 19	7
TOTAL	55	9

Q19 How effective was your supervision in preparing you for licensure?



	EXTREMELY INEFFECTIVE	INEFFECTIVE	NEITHER INEFFECTIVE OR EFFECTIVE	EFFECTIVE	EXTREMELY EFFECTIVE	TOTAL	WEIGHTED AVERAGE
(no label)	4% 136	10% 302	21% 663	46% 1,458	19% 611	3,170	3.66

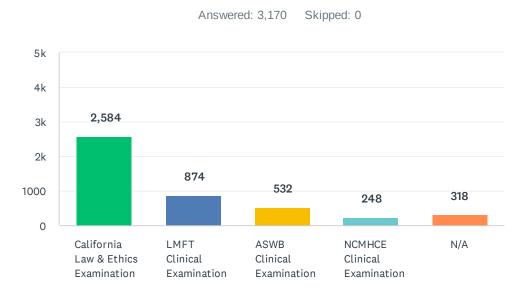
Q20 To what extent would you consider the following as having been a barrier to obtaining supervision?



Not a Barrier 🛛 🗖 A Minor Bar...

A Significan...

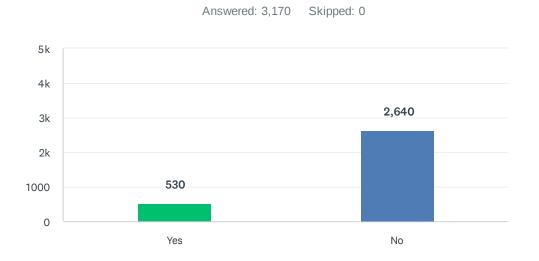
	NOT A BARRIER	A MINOR BARRIER	A SIGNIFICANT BARRIER	TOTAL	WEIGHTED AVERAGE
Time	45% 1,420	35% 1,110	20% 640	3,170	1.75
Financial Resources	58% 1,850	17% 542	25% 778	3,170	1.66
Personal Illness	82% 2,606	13% 401	5% 163	3,170	1.23
Family Responsibilities	66% 2,098	22% 694	12% 378	3,170	1.46



Q21 Which Board examinations have you participated in?

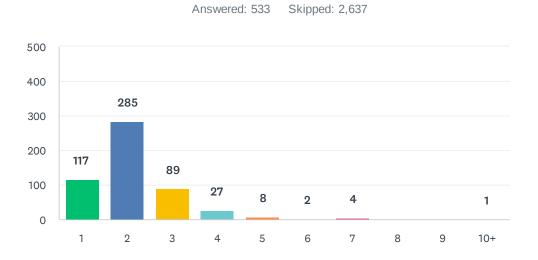
ANSWER CHOICES	RESPONSES	
California Law & Ethics Examination	82%	2,584
LMFT Clinical Examination	28%	874
ASWB Clinical Examination	17%	532
NCMHCE Clinical Examination	8%	248
N/A	10%	318
Total Respondents: 3,170		

Q22 Did you have to retake the CA Law and Ethics Examination?



ANSWER CHOICES	RESPONSES	
Yes	17%	530
No	83%	2,640
TOTAL		3,170

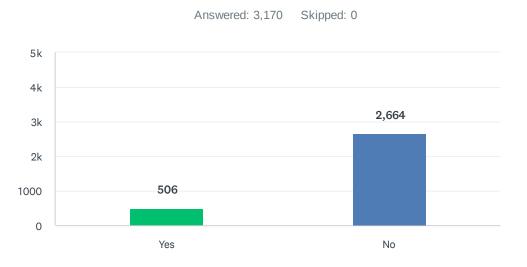
Q23 How many times did you take the CA Law & Ethics Examination?



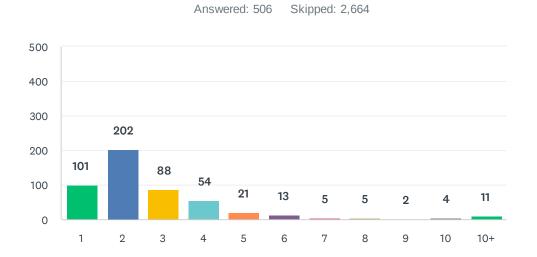
ANSWER CHOICES	RESPONSES
1	22% 117
2	53% 285
3	17% 89
4	5% 27
5	2%
6	0%
7	1%
8	0%
9	0%
10+	0%
TOTAL	533

23/30

Q24 Did you have to retake the clinical examination?



ANSWER CHOICES	RESPONSES	
Yes	16%	506
No	84%	2,664
TOTAL		3,170



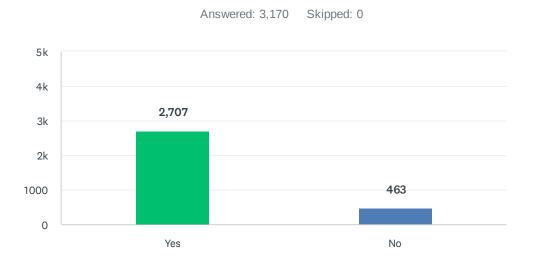
Q25 How many times did you take the clinical examination?

ANSWER CHOICES	RESPONSES
1	20% 101
2	40% 202
3	17% 88
4	11% 54
5	4% 21
6	3% 13
7	1% 5
8	1% 5
9	0% 2
10	1% 4
10+	2% 11
TOTAL	506

Q26 How effective were the following in preparing for examinations?

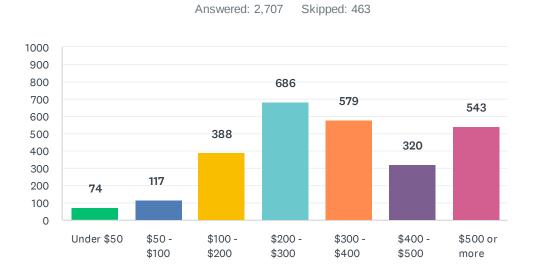


Q27 Did you utilize an examination preparation course or program?



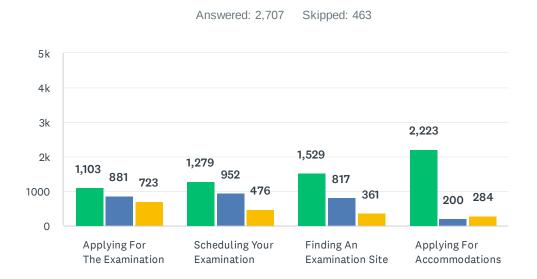
ANSWER CHOICES	RESPONSES	
Yes	85% 2,7	707
No	15% 4	463
TOTAL	3,1	170

Q28 How much did you spend on course preparation programs or courses?



ANSWER CHOICES	RESPONSES
Under \$50	3% 74
\$50 - \$100	4% 117
\$100 - \$200	14% 388
\$200 - \$300	25% 686
\$300 - \$400	21% 579
\$400 - \$500	12% 320
\$500 or more	20% 543
TOTAL	2,707

Q29 To what extent would you consider the following as having been a barrier during your examination experience?



Not a Barrier 🛛 📕 A Minor Bar... 🛛 📒 A Significan...

	NOT A BARRIER	A MINOR BARRIER	A SIGNIFICANT BARRIER	TOTAL	WEIGHTED AVERAGE
Applying For The Examination	41% 1,103	33% 881	27% 723	2,707	1.86
Scheduling Your Examination	47% 1,279	35% 952	18% 476	2,707	1.70
Finding An Examination Site	56% 1,529	30% 817	13% 361	2,707	1.57
Applying For Accommodations	82% 2,223	7% 200	10% 284	2,707	1.28

Q30 Is there any additional additional comments about the pathway to licensure that you would like to share?

Answered: 1,578 Skipped: 1,592